



WinCamD™-THz

Slim, Affordable, High Resolution 3 - 20 THz Multispectral Imaging

With large active area, high spatial resolution, global shutter, and fast frame rate, the port-powered **WinCamD™-THz** is ideally suited to multispectral THz laser beam profiling.

The slim, compact package with flexible USB 3.0 cable easily inserts into tight optical trains. Unlike bolometric & pyroelectric alternatives, the camera is insensitive to background thermal noise.

Switchable software configurations allow the user to move swiftly between multi-spectral alignment mode and a mode which compensates for the non-linear response to THz beams. Shutter trigger options simplify single or multi-shot pulse capture. The camera is paired with DataRay's full-featured software which has no license fees, unlimited installations, comprehensive interfacing options and free software updates.

www.dataray.com

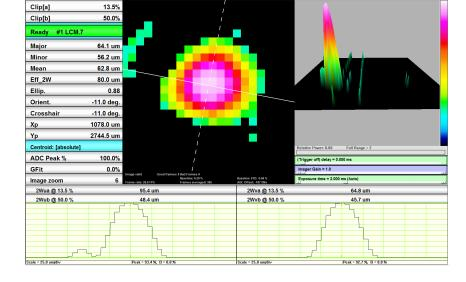
Shown actual size 1.8 x 1.8 x 0.8" 46 x 46 x 20 mm

System Features

- 3 20 THz (15 to 100 μm) plus 350 1150 nm
- 2048 x 2048 pixels, 11.3 x 11.3 mm active area
- 5.5 μm pixels
- 12 fps @2048 x 2048 to 60 fps @512 x 512
- Port-powered, USB 3.0; flexible 3 m cable
- HyperCal[™] dynamic noise & baseline correction
- Real-time non-linearity correction
- Global electronic shutter, 85 μs to 2 s
- TTL, optical, and auto-trigger options
- 12-bit ADC
- Parallel capture on multiple cameras
- Field-replaceable image sensors
- Relative power level display

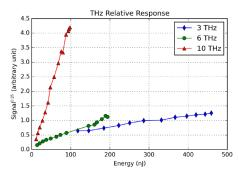
Applications

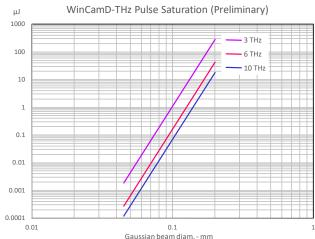
- THz laser profiling/alignment
- Non-linear pump-probe spectroscopy
- Medical & security inspection/QA of opaque objects
- Field servicing of THz lasers & laser-based systems



Power/Energy Range

- **Saturation**: Single pulse, $\tau \approx 1$ ps [proportional to $(\tau)^{0.25}$]
 - ~100 mJ/cm² @ 3 THz
 - ~15 mJ/cm² @ 6 THz
 - ~5 mJ/cm² @ 10 THz





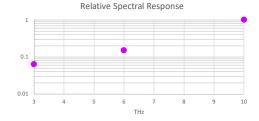
Acknowledgements: Measurements carried out and provided by Mostafa Shalaby, Carlo Vicario & Christoph P. Hauri, SwissFEL laser group, Paul Scherrer Institute, Villigen, Switzerland

Windows/Spectral Filters/Attenuators

The camera sensor is supplied window-free with ND filters for 350-1150 nm use. Contact the factory for advice on sources of windows, spectral filters and attenuators.

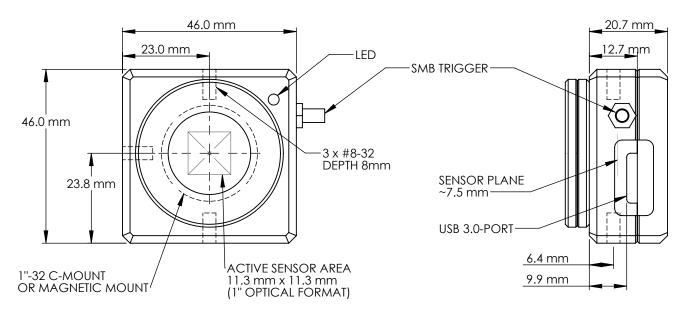


- XY profiles and centroids
- Linear and logarithmic displays
- Gaussian and Top Hat least squares fits
- Ellipse angle, major, minor, mean diameters
- Background capture and subtraction
- Image & intensity zoom
- Linear and area filters
- Image averaging, 1 to continuous
- Proprietary HyperCal[™] dynamic noise and baseline correction



| WinCamD-THz Specifications (Subject to change without notice): | |
|--|--|
| Pixel size, H x V & Count: | 5.5 x 5.5 μm pixels, 2048 x 2048, 4.2 MPixel |
| Sensor image area: | 11.3 x 11.3 mm |
| Shutter type: | Global |
| Frame rate: | ≥60 Hz @ 512 x 512; ≥30 Hz @ 1024 x 1024; ≥12 Hz @ 2048 x 2048 |
| Max. 'every pulse' PRR: | ≥12.5 Hz |
| Single pulse capture max PRR: | USB 3.0: 12.6 kHz; USB 2.0: 6.3 kHz |
| Signal to RMS Noise: | >500:1 |
| Electronic Shutter: | 25,000:1, 85 μs to 2s on USB 3.0; 12,500:1 158 μs to 2s on USB 2.0 |
| ADC: | 12 bit |
| Interface: | USB 3.0 Port-powered |

Outline & Mounting (shown actual size)



Ordering Information

| Model # | Description |
|-----------|---|
| S-WCD-THz | Complete WinCamD-THz system with USB 3.0 cable, manual and software |

Founded in 1988, DataRay Inc. is the worldwide leader in beam profiling and analysis, delivering innovative, high-quality, affordable, and reliable instrumentation to the photonics industry. Product lines include beam profiling cameras (190 nm to 14 μ m, & 3-20 THz), and scanning slit beam profilers (190 nm to 3.9 μ m, model-dependent).